Healthcare Growth Corporates Working Capital Data Brief



Annual working capital use spikes 51% in the healthcare industry

Top Index performers

Top-performing healthcare Growth Corporates achieved **\$8.6M** in bottom-line benefits on average.

For more Index details see here.

Our organization has utilized the funding to develop and execute strategic plans, paving the way for long-term growth and success.

Healthcare Top Performer

Working capital efficiency

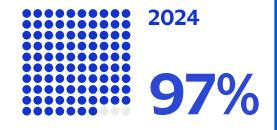
The share of invoices paid early increased by 30%, and supplier payment integration by 7.5%.

Share of invoices paid early

26%

Change since 2023: **+30**%

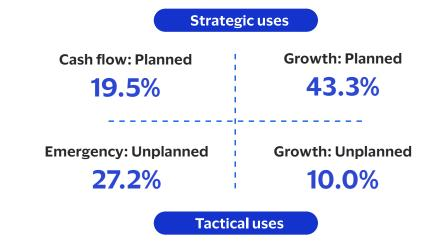
Share using at least one solution



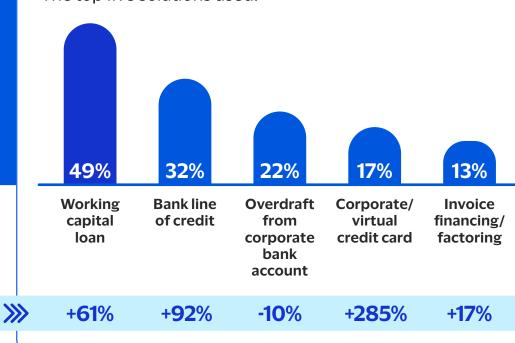
Change since 2023: **+51**%

Strategic versus tactical usage

Nearly two-thirds of healthcare Growth Corporates used working capital solutions for planned growth initiatives and cash flow management.



The top five solutions used:



Deal breakers

Healthcare Growth Corporates expect competitive terms and industry specific consultation services.

"[We want] consulting services from sector experts for cash flow management."

- Healthcare Growth Corporate



Change since 2023

A